AMGPSU-I48-P120 INDUSTRIAL DIN-RAIL 120W POWER SUPPLY



Industrial Power Solutions

AMG's industrial DIN-Rail 120W power supplies provide reliable power for AMG PoE based products and ensure stable equipment operation over a wide temperature range. They are suitable for all AMG PoE products (depending on voltage).













[AMGPSU-I48-P120]

/ OVERVIEW

Designed in an ultra slim, robust DIN rail housing, the AMGPSU-I48-P120 series industrial power supplies are ideally suited for powering AMG PoE Ethernet equipment. Its wide operating temperature range ensures reliable operation in harsh environments.

Available in a 47-53V output version ensures the power supply is suitable for any PoE requirement.

The power supply offers a high level of stability and immunity to noise and a low ripple for best in class performance.

Compliant to the international IEC62368 standards for EMC and are safety approved to IEC/EN61000-4, CISPR32, EN55032, UL61010, IEC62368 and EN62368.

A wide voltage input range that features dual-use inputs for both DC and AC voltages that support $85-264V_{AC}$ or $120-370V_{DC}$ ensures the widest possible site support.

A range of other output power levels are available within the AMGPSU product range.

/ FEATURES

- Ultra slim size ideal for confined spaces, including camera poles and roadside cabinets
- -40°C to +70°C temperature maintains performance in harsh conditions
- DIN rail mountable quick to install and remove for maintenance
- High efficiency up to 94% typical
- Universal 85-264V_{AC} or 120-370V_{DC} input range
- Output short circuit, over-current and over-voltage protection included as standard
- High I/O isolation test voltage up to 3000V_{AC}
- Built-in active Power Factor Correction (PFC) function
- 150% peak load output for 3 seconds
- EN62368 & UL safety approved
- AMG 3 Year Support Warranty



Specifications.

Input.

Characteristics	Operating Conditions	Min.	Тур.	Max.	Unit
Input Voltage Range	AC Input	85	-	264	VAC
	DC Input	120	-	370	VDC
Input Frequency		47	-	63	Hz
Input Current	115VAC	-	-	1.5	A
	230VAC	-	-	0.75	
Inrush Current	115VAC Cold Start	-	15	-	
	230VAC Cold Start	-	30	-	
Power Factor	115VAC	-	0.98	-	_
	230VAC	-	0.94	-	
Leakage Current	264VAC		<1mA		
Connector		3	3-Way Screw Terminal		

Output.

<u> </u>						
Characteristics	Operating Conditions	Min.	Тур.	Max.	Unit	
Output Voltage Accuracy	Full Load Range	-	±1	-	-	
Line Regulation	Rated Load	-	±0.5	5 - %		
Load Regulation	0% - 100% Load	-	±1	-		
Output Ripple & Noise*	20MHz Bandwidth (peak-to-peak value)	-	-	200	mV	
Stand-by Power Consump.		-	2	-	W	
Short Circuit Protection	Recovery time <10s after the short circuit disappears	Constant Current, Continuous, Self-Recovery				
Over-Current Protection	230VAC Rated Load, Normal/High Temp	105%-200% lo, Self-Recovery			overy	
	230VAC Rated Load, Low Temp	≥105% Full Load After Derating, Self-Recovery				
Over-Voltage Protection		≤60V (Hiccup, Self-Recovery)				
Over-Temperature Protect	230VAC, 70% Load	-	90	-	°C	
Minimum Load		0	-	-	%	
Start-up Delay Time	230VAC	-	300	1000	ms	
Hold-up Time		-	20	-	ms	
DC OK Relay Output	Normally Closed (Open With DC Fault)	30VDC @ 1A Max				
Connector		4-Way Screw Terminal				
Note: *The "tip and barrel method" is used for ripple and noise test, output parallel 47µF electrolytic capacitor and 0.1µF ceramic capacitor.						

Mechanical.

Case Material	Aluminium	
Dimensions	124 × 32 × 110 mm (4.88 × 1.26 × 4.33 in) (H x W x D)	
Weight	0.49 kg (1.08 lb)	
Cooling	Free Air Convection	



Specifications.

General.

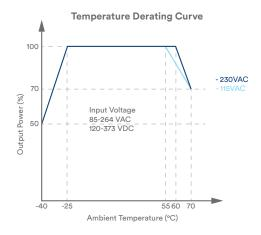
Characteristics		Operating Conditions	Min.	Тур.	Max.	Unit
Isolation Test	Input-Earth	Electric Strength Test for 1 min., (leakage current <15mA)	1500	-	-	VAC
	Input-Output		3000	-	-	
	Output-Earth		500	-	-	
Insulation Resistance	Input-Earth	At 500 VDC	50	-	-	ΜΩ
	Input-Output		50	-	-	
	Output-Earth		50	-	-	
Operating Temperature			-40	-	+70	°C
Storage Temperature			-40	-	+85	
Operating Humidity		Non-Condensing	-	-	95	%RH
Storage Humidity		Non-Condensing	20	-	95	
Switching Fequency			-	100	-	kHz
Operating Temperature Power Derating		-40°C to -25°C	3.34	-	-	%/°C
		+55°C to +70°C (115VAC)	2	-	-	
		+60°C to +70°C (230VAC)	3	-	-	
Input Voltage Derating		85VAC to 100VAC	0.67	-	-	%/VAC
Safety Standa	ard		IEC/EN/UL62368 UL61010		}	
Safety Class	Class I					
MTBF		MIL-HDBK-217F @ 25°C	>300,000 hours			

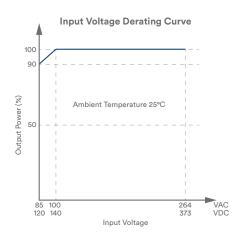
Regulatory.

togulatory.				
Emissions	CE	CISPR32/EN55032 Class B		
	RE	CISPR32/EN55032 Class B		
	Harmonic Current	IEC/EN61000-3-2 Class A & Class D		
Immunity	ESD	IEC/EN 61000-4-2 (Contact ±6KV / Air ±8KV)		
	RS	IEC/EN 61000-4-3 (10V/m)		
	EFT	IEC/EN 61000-4-4 (±4KV)		
	Surge	IEC/EN 61000-4-5 (Line - Line ±2KV, Line - GND ±4KV)		
	CS	IEC/EN 61000-4-6 (10V r.m.s)		
	Voltage Dips, Short Interruptions and Voltage Variations Immunity	IEC/EN 61000-4-11 (0%, 70%)		
Traffic		NEMA TS2		
Supply Chain		NDAA Compliant		

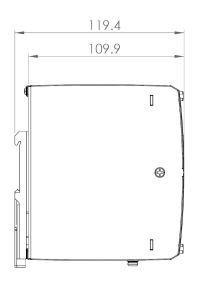


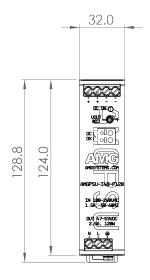
Product Characteristic Curve.

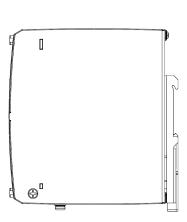




Product Dimensions.







Part Numbers.

120W Industrial DIN-Rail Power Supplies

AMGPSU-I48-P120 Industrial DIN Rail Power Supply, 48V Nominal Output (47-53V Adjustable), 120W (2.5A)

AMGPSU-I48-P120-K Industrial DIN Rail Power Supply Kit, 48V, 120W (2.5A), DIN Rail, Mains & DC Cables Included

Notes.

Included Accessories: Region Specific Stripped Power Cord (UK, EU, US), 125mm (5in) DIN Rail, 400mm (16in) DC Power Cable (-K Models Only)

Unless otherwise specified, parameters in this datasheet were measured under the conditions of Ta=25°C. humidity <75% with nominal input voltage and rated output load.

In a continuing effort to improve and advance technology, product specifications are subject to change without notice. Please visit www.amgsystems.com for the latest product specifications.

